

VARIABLE SPEED ELECTRIC CHAIN HOIST WITH INTELLI-





The Power of Intelligent Lifting. Generations of users have relied on the CM® Lodestar® electric chain hoist for the durability and reliability it provides for lifting applications. With the Lodestar VS, Columbus McKinnon made this iconic hoist better than ever. We combined the Lodestar's industry-leading design with the best-inclass features of premier Magnetek® variable frequency drives and Intelli-Connect™ Mobile: Wireless Drive Monitoring, Analytics, and Configuration technology. The result — a one-of-a-kind, intelligent hoist that puts the power to program, maintain, monitor, and troubleshoot the hoist in the palm of your hand.

Using the Intelli-Connect Mobile app, you can wirelessly access detailed hoist information right from the plant floor, without the need for a programming cable. With information available at your fingertips, you can easily adjust performance parameters, address issues more quickly, plan maintenance, and ultimately reduce downtime.







CAPACITIES: 1/8 TO 3 TONS

STANDARD LIFT: 10 FEET

STANDARD FEATURES

LESS MAINTENANCE & EASY INSPECTION

- Brake location allows for quick access and easy inspection.
- Lifetime grease-lubricated gear box means no oil change out is required. Precision gears provide better wear and longer life.
- Clutch located outside the gear box allows for easy access, which eliminates the need for complete disassembly and reduces downtime.

IMPROVED SERVICEABILITY

Easy access to the clutch, motor, electrical control panel and brake assembly.

LONG SERVICE LIFE

- Heavy-duty DC brake is designed for a long service life.
- Lifetime grease-lubricated gear box and helical gearing ensures better wear and smooth operation.
- Heavy-duty rated motor.

QUIET OPERATION

80% reduction in sound pressure as compared to the classic Lodestar.

IMPROVED LOAD SAFETY

Clutch is located outside the load path, preventing slipping of the load in an overload condition when the brake is not powered.

LONG CHAIN LIFE

5-pocket lift wheel provides excellent chain and lift wheel engagement for smoother lifting and reduced vibration, equating to less wear and a longer chain life. Zinc plating protects chain from environmental conditions.

EASY ACCESS CONTROL PANEL

Finger-safe wiring and plug-and-play connectors on the control panel allow for easy access to the variable frequency drive (VFD).

OPTIONAL FEATURES

ADDITIONAL LOAD CHAIN OPTIONS

Black phosphate, burnished in oil, DIN grade and Niclad (nickel) plated load chain also available.

METAL & STAINLESS STEEL CHAIN CONTAINERS

ZINC-PLATED LOAD CHAIN

Designed and manufactured in the USA by Columbus McKinnon. Zinc-plated Star Grade load chain protects against corrosion.

EXCEEDS H4 REQUIREMENTS

Lodestar exceeds H4 requirements. Engineered for high duty cycles and the toughest applications.

ECO-FRIENDLY

Lifetime grease-lubricated gear box means no changing and disposing of hazardous oil. Documented RoHS compliance. Shipped in boxes made of recycled material.

METRIC RATED

LIFETIME WARRANTY

The industry's best warranty against manufacturing and material defects.

FABRIC CHAIN CONTAINER

Standard up to 20 ft. lift.

RIGID HOOK SUSPENSION

COMPACT, DURABLE PENDANT

2-step hoists furnished with standard CM pushbutton pendant. 3-step hoists furnished with Magnetek SBN pushbutton pendant.

Pendants are designed for operator comfort, NEMA 4X (IP65) for indoor or outdoor industrial service and temperature rated for -5°C (23°F) to 40°C (104°F). Available with and without emergency stop button.



LOOK WHAT'S DRIVING YOUR HOIST

If you're looking for unsurpassed VFD performance, look no further than the Lodestar VS featuring the Magnetek IMPULSE*•G+ Mini. Modern in design, Magnetek VFDs provide reliable, user-friendly controls and come equipped with industry-leading safety features to keep you working safely. Paired with the Intelli-Connect Mobile app, operators can easily adjust and monitor hoist performance and get on-the-spot diagnostic and analytic information, increasing efficiency and reducing downtime.

PRECISION LOAD CONTROL FOR MICRO-POSITIONING

Programmable hoist speeds, acceleration/deceleration rates, and speed control give the operator unsurpassed micro-positioning capabilities while decreasing load bounce.

LONGER HOIST, BRAKE & MOTOR SERVICE LIFE

Electronically programmable upper and lower limit switches (EPLS) allow users to ramp down to stop, decreasing load bounce and increasing brake life. No jogging necessary. Limits can be easily set and modified with CM HI-Tech" (Hoist Interface Technology) within our Intelli-Connect Mobile app.

Variable frequency drives offer built-in thermal overload and overcurrent protection for the hoist motor.

INCREASED EFFICIENCY WITH SWIFT-LIFT

Swift-Lift™ feature increases operator efficiency, allowing the hook to move 200% faster when the hoist is not under load.

For example, if a hoist is programmed for 60 fpm, the hook will move at 120 fpm not under load (any load that is less than or equal to 20% of the hoist's capacity).

OVERLOAD AND OVER-SPEED PROTECTION

When enabled, the Load Check II™ feature monitors capacity and prevents overloading if capacity is exceeded. Modified open loop vector control with gearbox-mounted speed sensor protects against over-speed and speed deviation.

EASILY ADJUST & MONITOR HOIST PERFORMANCE

The Lodestar VS equipped with Intelli-Connect Mobile puts performance and status information at your fingertips. Using the Intelli-Connect Mobile app, you can choose the control method of the hoist, as well as the maximum, minimum and, if applicable, medium speed of the hoist. It also allows you to easily set upper and lower limits as well as Swift-Lift parameters.

HIGHER DUTY CYCLES

Heat sink and brake resistor (mounted inside of the hoist) allow for maximum heat dissipation and uninterrupted drive service at high-duty cycles. Hoists are not equipped with load brakes, reducing heat generation in high-duty-cycle applications.

FLEXIBLE CONFIGURATIONS

Standard 2-step infinitely variable control with acceleration and deceleration control. Optional 3-step infinitely variable control as well as 2 and 3 speed multi-step controls. Available for single-phase and 3-phase applications.



THE ADVANTAGE

Only Columbus McKinnon can offer the legendary durability of the CM Lodestar together with Magnetek, the premier name in drive controls. For unsurpassed performance, look for "The Drive Inside" emblem on your next variable frequency drive hoist.



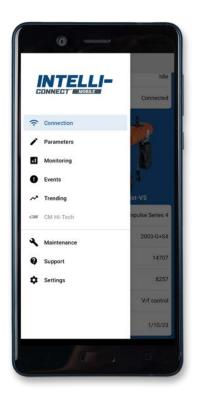


INTELLI-CONNECT MOBILE

Intelli-Connect Mobile is comprised of a wireless operator module (WOP-20) mounted on the hoist and connected to the Magnetek VFD inside. The wireless operator creates a wireless network, which is accessible from a personal electronic device (PED), such as a smartphone or tablet via the Intelli-Connect Mobile App. Once linked, Intelli-Connect Mobile enables quick and easy programming, maintenance, monitoring, and troubleshooting of the VFD within your hoist. The app is available as a free download on Google Play or the Apple® App Store.®* You can continuously monitor equipment and track trends and long-term information over a period of time. By tracking these trends, Intelli-Connect Mobile provides a comprehensive view of your hoist by monitoring runs, faults, alarms, and VFD status, including fault codes, motor voltage, current, available hoist operating life, and more. Plus, if regulatory or company standards apply to your hoist, you can also keep track of inspection notes right in the app.

FEATURES

- · Easy setup and installation
- Access to the latest user manuals and quick start guides
- · Easy access to HI-Tech interface features
- Parameter configuration via Quick Settings
- Parameter configuration via Keypad Emulation
- Ability to store and retrieve parameter sets (compatible with IMPULSE®+Link 5)
- · Live monitoring of VFD operation
- Fault and alarm status, description, and corrective action steps
- Quick recovery from faults with built-in Fault Reset button
- Secure Wi-Fi connection and ability to customize network name and password
- · Record installation date for reference
- · Access to technical support information












ADVANCED FEATURES

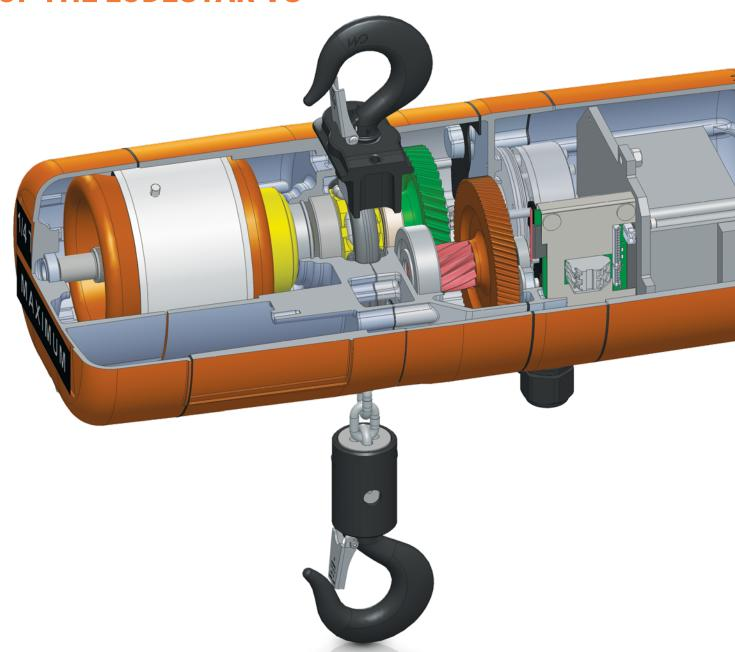
By making more VFD information easy to access with the Intelli-Connect Mobile App, you'll be able to keep equipment operating safely and efficiently to ensure the highest levels of productivity in your facility.

- Event History: Comprehensive data logs during fault, alarm, and run events (Event history files are compatible with IMPULSE®•Link 5)
 - · 400 alarms
 - 400 faults
 - 5,000 runs
- Trend History: Comprehensive data logs recorded before, during, and after run events (Trend history files are compatible with IMPULSE®+Link 5)
 - Up to 120 MB of trending data, which is equivalent to approximately 30 hours of run time
- **Inspection Logging:** Record maintenance activities and keep them stored alongside the equipment
 - 24 logs
- Remaining Service Life: Keep track of the remaining estimated operational life of your hoist
 - · Calculations based on FEM/ISO standards (FEM9.5111)
 - · Requires a load cell





THE ANATOMY OF THE LODESTAR VS






THE IDEAL WORKSTATION HOIST

The CM Lodestar VS is ideal for applications in the automotive, heavy OEM, utility and energy industries. Choose this reliable hoist for assembly workstations that require high speed and precision control lifting with light rail or trolley systems.

In addition, the Lodestar VS is perfect for maintenance and repair applications demanding accurate load control or long lifts.

KEY COMPONENTS

Working together, these high-quality components provide best-in-class performance for any application in a wide variety of industries.



Gear Box

Precision helical gearing is grease lubricated for quiet, smooth operation and long service life.



Hook Suspension

Rigid upper hook is standard on every Lodestar. Swivel hook, as well as push, hand-geared and motorized trolley suspensions are optional.



Lift Wheel

5-pocket wheel increases engagement of the chain to provide smooth lifting with less vibration and reduced chain wear when properly maintained – extending the life of the chain.



Brake

Heavy-duty DC brake is standard.



Clutch

Located outside the gear box for easy access, the clutch is designed to prevent lifting loads greater than rated <u>capacity</u>.



Load Chain & Hook

Hoistaloy* load chain and forged steel hook are manufactured in the USA by Columbus McKinnon – ensuring the highest quality standards are met at all times. Chain is zinc plated for protection against corrosion and is 100% proof tested.



Internal Chain Guide

The stamped steel chain guide, coated for corrosion resistance and quiet operation, keeps the load chain and liftwheel aligned during operation.



Fabric Chain Container

Standard on every Lodestar. Recommended for applications where slack chain would interfere with the load or drag on the floor. Fabric chain container standard on units with lifts up to 20 ft.



Cast Aluminum Housing

Acid-resistant, powder-coated finish for superior durability and protection against elements. Sealed drive shaft and standard weather-proofing gasket and seals for an IP66 rating — suitable for outdoor use. Highly visible and recognizable CM orange color.



Motor

Both heavy duty and efficient, the motor is designed to operate on power supplies worldwide. Standard Class F insulation and thermal motor protection.

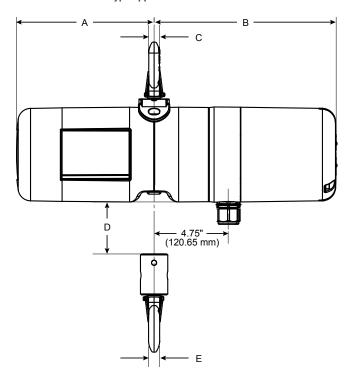
CM LODESTAR VS SPECIFICATIONS & DIMENSIONS STANDARD LIFT: 10 FT

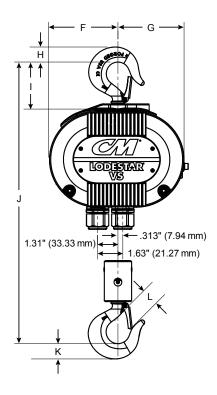
Capacity (tons)	Model	Product Code	Hoist Lifting Speed (FPM)	Reeving	Control Type	Power Supply	Dimensions (Latch-Type Upper and Lower Hooks) inches (mm)												it with Susp.
							А	В	С	D	E	F	G	н	ı	J	к	L	Weigh Hook
1/8	А	LV01321D102MA	32	1	2-Step, Multi-Step	115-1-60			.69 (17.46)				4.25 (107.95)	.94 (23.81)	3.00 (76.20)	17.63 (447.68)	1 (25.4)	1.13 (28.58)	\Box
		LV01321D103VA			3-Step Inf Variable	115-1-60				3 (76.2)		4.44 (112.71)							
		LV01321B102MA			2-Step, Multi-Step	230-3-60													75
		LV01321B103VA LV01321A102MA			3-Step Inf Variable 2-Step, Multi-Step	230-3-60 460-3-60													
		LV01321A102MA			3-Step Inf Variable	460-3-60													
		LV01601D102MA			2-Step, Multi-Step	115-1-60				6 (152.4)									
1/8		LV01601D103VA	1	1	3-Step Inf Variable	115-1-60													75
	AA	LV01601A102MA	60		2-Step, Multi-Step	230-3-60	1												
	AA	LV01601A103VA] 60	'	3-Step Inf Variable	230-3-60													
		LV01601B102MA			2-Step, Multi-Step	460-3-60		11.69 (296.86)			.69 (17.46)								
		LV01601B103VA			3-Step Inf Variable	460-3-60	8.82												
1/4	В	LV02161D102MA	- 1	1	2-Step, Multi-Step	115-1-60	(223.84)			3 (76.2)									
		LV02161D103VA LV02161A102MA			3-Step Inf Variable 2-Step, Multi-Step	115-1-60 230-3-60													, 1
		LV02161A102MA	32		3-Step Inf Variable	230-3-60													75
		LV02161B102MA			2-Step, Multi-Step	460-3-60													
		LV02161B103VA			3-Step Inf Variable	460-3-60													
		LV02321D102MA			2-Step, Multi-Step	115-1-60													
		LV02321D103VA			3-Step Inf Variable	115-1-60				3 (76.2)									
		LV02321A102MA			2-Step, Multi-Step	230-3-60													75
		LV02321A103VA			3-Step Inf Variable	230-3-60													/3
		LV02321B102MA			2-Step, Multi-Step	460-3-60													
		LV02321B103VA			3-Step Inf Variable	460-3-60		-											
1/2	E	LV05082D102MA LV05082D103VA	8	2	2-Step, Multi-Step 3-Step Inf Variable	115-1-60 115-1-60	8.82 (223.84)	11.69 (296.86)	.81 (20.64)	1.5 (38.1)	.81 (20.64)	3.44 (87.31)	5.25 (133.35)	1.13 (28.58)	-	19.56 (496.89)	1.13 (28.58)	1.25 (31.75)	1
		LV05082D103VA LV05082A102MA			2-Step, Multi-Step	230-3-60													
		LV05082A103VA			3-Step Inf Variable	230-3-60													90
		LV05082B102MA			2-Step, Multi-Step	460-3-60													1 1
		LV05082B103VA			3-Step Inf Variable	460-3-60													1 1
1/2	F	LV05161D102MA	16	1	2-Step, Multi-Step	115-1-60	8.82 (223.84)	11.69 (296.86)	.69 (17.46)	3 (76.2)	.69 (17.46)	4.44 (112.71)	4.25 (107.95)	.94 (23.81)	3.00 (76.20)	17.63 (447.68)	1 (25.4)	1.13 (28.58)	
		LV05161D103VA			3-Step Inf Variable	115-1-60													75
		LV05161E102MA			2-Step, Multi-Step	230-1-60													
		LV05161E103VA			3-Step Inf Variable	230-1-60													
		LV05161A102MA			2-Step, Multi-Step	230-3-60													
		LV05161A103VA LV05161B102MA			3-Step Inf Variable 2-Step, Multi-Step	230-3-60 460-3-60													
		LV05161B102MA			3-Step Inf Variable	460-3-60													
		LV05321D102MA			2-Step, Multi-Step	115-1-60													\vdash
1/2	J	LV05321D103VA	32	1	3-Step Inf Variable	115-1-60	10 (254)	12.94 (328.68)	.81 (20.57)	3 (76.2)	.81 (20.57)	6.94 (176.28)	5.69 (144.53)	1.13 (28.7)	4.29 (108.9)	18.13 (460.5)	1.13 (28.7)	1.25 (31.75)	135
		LV05321A102MA			2-Step, Multi-Step	230-3-60													
		LV05321A103VA			3-Step Inf Variable	230-3-60													
		LV05321B102MA			2-Step, Multi-Step	460-3-60													
		LV05321B103VA			3-Step Inf Variable	460-3-60													\vdash
	н	LV10082D102MA LV10082D103VA	8	2	2-Step, Multi-Step 3-Step Inf Variable	115-1-60 115-1-60		11.69 (296.86)	.81 (20.64)	1.5 (38.1)	.81 (20.64)	3.44 (87.31)	5.25 (133.35)	1.13 (28.58)	-	19.56 (496.89)	1.13 (28.58)	1.25 (31.75)	1
		LV10082D103VA LV10082A102MA			2-Step Int Variable 2-Step, Multi-Step	230-3-60	8.82												1
1		LV10082A103VA			3-Step Inf Variable	230-3-60	(223.84)												90
		LV10082B102MA			2-Step, Multi-Step	460-3-60													
		LV10082B103VA			3-Step Inf Variable	460-3-60													
	L	LV10161D102MA	16	1	2-Step, Multi-Step	115-1-60	10 (254)	12.94 (328.68)	.81 (20.57)	1.5 (38.1)	.81 (20.57)	6.94 (176.28)	5.69 (144.53)	1.13 (28.7)	3.48 (88.41)	18.13 (460.5)	1.13 (28.7)	1.25 (31.75)	\Box
		LV10161D103VA			3-Step Inf Variable	115-1-60													135
		LV10161E102MA			2-Step, Multi-Step	230-1-60													
1		LV10161E103VA			3-Step Inf Variable	230-1-60													
		LV10161A102MA			2-Step, Multi-Step	230-3-60													
		LV10161A103VA LV10161B102MA			3-Step Inf Variable 2-Step, Multi-Step	230-3-60 460-3-60													
		LV10161B102MA			3-Step Inf Variable	460-3-60													
		LV20082D102MA			2-Step, Multi-Step	115-1-60													\vdash
2	R	LV20082D103VA	8	2	3-Step Inf Variable	115-1-60	10 (254)	12.94 (328.68)	1.13 (28.7)	1.5 (38.1)	1.13 (28.7)	5.69 (144.53)	6.94 (176.28)	1.5 (38.1)	4.29 (108.9)	25.81 (655.57)	1.5 (38.1)	1.5 (38.1)	
		LV20082A102MA			2-Step, Multi-Step	230-3-60													155
		LV20082A103VA			3-Step Inf Variable	230-3-60													155
		LV20082B102MA			2-Step, Multi-Step	460-3-60													
		LV20082B103VA			3-Step Inf Variable	460-3-60													

NOTE: Fabric chain containers included on all models for up to 20 ft. lift. When ordering, specify code number(s), model, capacity, beam size, power supply, suspension, lift, extra control cord or power cord, (if required) and type of

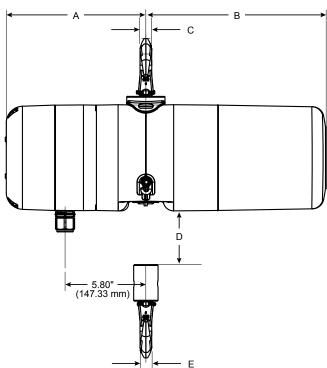
electrification (if required).
For a full list of dimensions (including for hoists configured with bullard hooks, Latchlok hooks, or trolleys), see CM Lodestar VS Dimension Drawing Book.

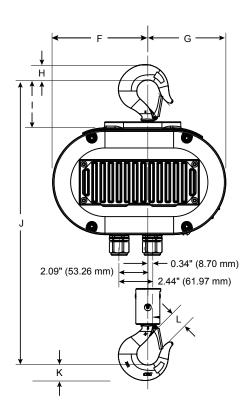
SMALL FRAME (MODELS A, AA, B, C, E, F, H)For hoists with latch-type upper and lower hooks






LARGE FRAME (MODELS J, L, R, RT)For hoists with latch-type upper and lower hooks





Note: When equipped with Intelli-Connect Mobile, a small box will be mounted to the hoist. This will not impact the overall headroom height, width or length of the unit.





 $W\,W\,W.\,C\,M\,C\,O.\,C\,O\,M\,/\,C\,M$

USA p: 800.888.0985

p: 716.689.5400

f: 716.689.5644

CAN p: 877.264.6478

f: 877.264.6477

SALES@CMWORKS.COM